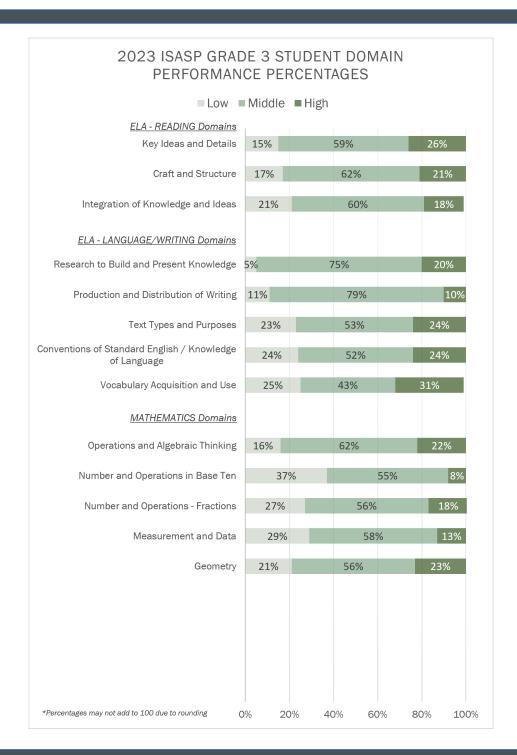


# ISASP Spring 2023 State Level Results

Domain Performance Percentages





## 2023 ISASP GRADE 4 STUDENT DOMAIN PERFORMANCE PERCENTAGES ■Low ■ Middle ■ High ELA - READING Domains Key Ideas and Details 17% 53% Craft and Structure 19% 54% Integration of Knowledge and Ideas 17% 57% ELA - LANGUAGE/WRITING Domains Research to Build and Present Knowledge 23% 70% Production and Distribution of Writing 27% 68% Text Types and Purposes 21% 66% Conventions of Standard English / Knowledge 26% 57% of Language Vocabulary Acquisition and Use 22% 27% **MATHEMATICS Domains** Operations and Algebraic Thinking 21% 66% Number and Operations in Base Ten 22% 56% Number and Operations - Fractions 25% 61% Measurement and Data 29% 53% 25% 61% Geometry \*Percentages may not add to 100 due to rounding 0% 20% 40% 60% 80% 100%

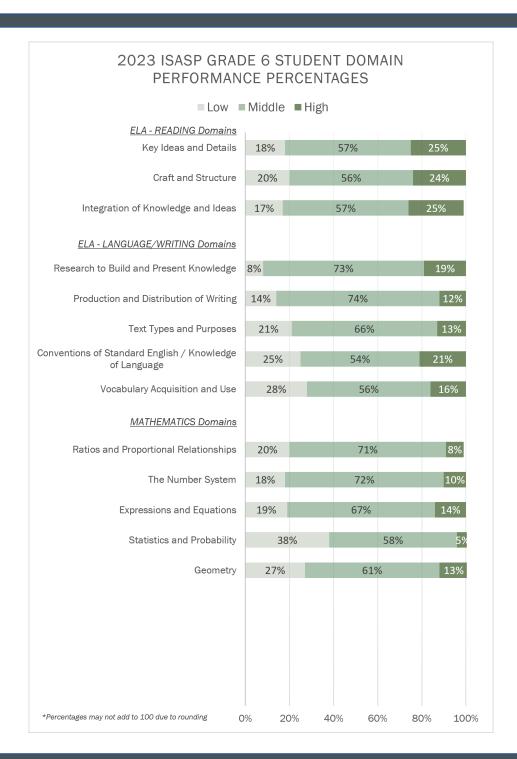
**Domain Performance Percentages** 



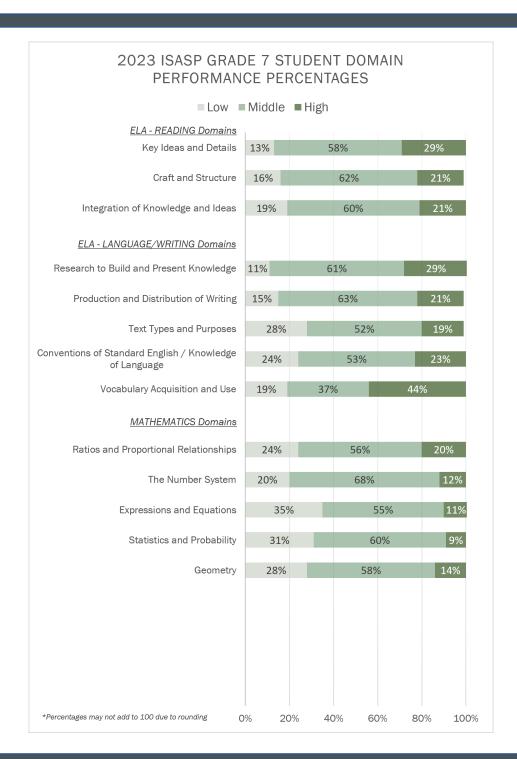
### 2023 ISASP GRADE 5 STUDENT DOMAIN PERFORMANCE PERCENTAGES ■Low ■ Middle ■ High ELA - READING Domains Key Ideas and Details 13% 58% Craft and Structure 16% 57% Integration of Knowledge and Ideas 17% 55% 28% ELA - LANGUAGE/WRITING Domains Research to Build and Present Knowledge 14% 72% Production and Distribution of Writing 18% 68% Text Types and Purposes 24% 61% Conventions of Standard English / Knowledge 25% 56% of Language Vocabulary Acquisition and Use 17% 54% **MATHEMATICS Domains** Operations and Algebraic Thinking 17% 73% 10% Number and Operations in Base Ten 18% 59% 23% Number and Operations - Fractions 61% Measurement and Data 25% 58% 17% 31% 50% Geometry **SCIENCE Domains** Life Science 15% 59% 27% Physical Science 10% 65% 15% Earth and Space Sciences 59% \*Percentages may not add to 100 due to rounding 0% 20% 40% 60% 80% 100%

# **Domain Performance Percentages**











### 2023 ISASP GRADE 8 STUDENT DOMAIN PERFORMANCE PERCENTAGES ■Low ■ Middle ■ High ELA - READING Domains Key Ideas and Details 16% 64% Craft and Structure 16% 63% 12% Integration of Knowledge and Ideas 70% ELA - LANGUAGE/WRITING Domains Research to Build and Present Knowledge 17% 55% Production and Distribution of Writing 18% 60% Text Types and Purposes 32% 50% Conventions of Standard English / Knowledge 26% 56% 19% of Language Vocabulary Acquisition and Use 31% 35% **MATHEMATICS Domains Functions** 23% 62% The Number System 20% 66% 58% **Expressions and Equations** 22% Statistics and Probability 23% 66% 11% 23% Geometry 60% 17% **SCIENCE Domains** Life Science 19% 56% Physical Science 23% 58% 17% Earth and Space Sciences 63% \*Percentages may not add to 100 due to rounding 0% 20% 40% 60% 80% 100%

**Domain Performance Percentages** 



## 2023 ISASP GRADE 9 STUDENT DOMAIN PERFORMANCE PERCENTAGES ■Low ■ Middle ■ High ELA - READING Domains Key Ideas and Details 19% 55% Craft and Structure 22% 54% Integration of Knowledge and Ideas 20% 63% ELA - LANGUAGE/WRITING Domains Research to Build and Present Knowledge 26% 67% Production and Distribution of Writing 32% 65% Text Types and Purposes 30% 63% Conventions of Standard English / Knowledge 37% 50% of Language Vocabulary Acquisition and Use 29% 63% MATHEMATICS Domains Geometry 27% 63% 10% Statistics and Probability 28% 60% 12% 42% **Functions** 48% 10% 34% 53% 13% Algebra 32% 55% 13% Number and Quantity \*Percentages may not add to 100 due to rounding 0% 20% 40% 60% 80% 100%

**Domain Performance Percentages** 



### 2023 ISASP GRADE 10 STUDENT DOMAIN PERFORMANCE PERCENTAGES ■Low ■ Middle ■ High ELA - READING Domains Key Ideas and Details 20% 58% Craft and Structure 20% 56% 22% Integration of Knowledge and Ideas 57% ELA - LANGUAGE/WRITING Domains Research to Build and Present Knowledge 16% 60% Production and Distribution of Writing 19% 56% Text Types and Purposes 29% 55% Conventions of Standard English / Knowledge 29% 56% of Language Vocabulary Acquisition and Use 20% 66% **MATHEMATICS Domains** Geometry 24% 58% Statistics and Probability 17% 75% 26% 59% **Functions** Algebra 35% 50% 35% 52% Number and Quantity SCIENCE Domains Life Science 18% 57% Physical Science 27% 54% 20% 55% Earth and Space Sciences \*Percentages may not add to 100 due to rounding 0% 20% 40% 60% 80% 100%

**Domain Performance Percentages** 



